

Company

Brief

24 Dec 2020

PVI Reinsurance (PRE)

Pre-listing brief

Overview

PVI Reinsurance (PVI Re) was established in 2011. The company is one of two Vietnam reinsurance company (the other is VNR – Vietnam National Reinsurance). PVI Re specializes their business in receiving and transferring reinsurance of non-life insurance, life insurance and other financial investment.

PVI Re is a subsidiary of PVI Holding (HNX: PVI), in which, PVI Holdings accounts for 73.1% of PVI Re's total shares. In 2019, AM Best upgraded Financial Strength Rating for PVI Re to B++ (Good), this reflects its strong operating performance and appropriate enterprise risk management.

Financial highlights

In the period 2015-2019, PVI Re witnessed positive growth in their financial figures. In respect of written reinsurance premium, PVI Re recorded average growth rate exceeding 10% per year. The company forecasts revenue in 2020 will be VND1,500bn, same as 2019 but expected 2020 EBIT will increase to VND180bn (+5.9% yoy). ROE ratio maintains at 16.5% from 2019 and company is focusing on keep the ROE at least 12% in upcoming period.

Along with great business result, total asset of PVI Re also have impressive increase. In 2016, total asset of PVI Re was VND3,400 bn. This number increase by one-third to VND4,490 bn in 2019.

Notably, PVI Re's combination ratios for last 5 years remain in the range 88%-94%, which is evaluated as the best number in Vietnam insurance market. Solvency margin records 3 times higher than minimum requirement from MOF.

	2016A	2017A	2018A	2019A	1H20
Revenue (VND bn)	1,493	1,313	1,229	1,382	826
chg. (% YoY)	2.3	(5.4)	(12.1)	(6.4)	13.9
PPE (VND bn)	138	151	155	170	92
Net profit (VND bn)	113	117	126	141	74
EPS (adj. VND)	1,690	1,751	1,732	1,932	1,673*
BVPS (VND)	11,579	11,475	11,567	11,817	11,946
ROE (%)	14.9	15.2	15.7	16.35	14.02*
ROA (%)	3.2	3.4	3.4	3.1	2.7*

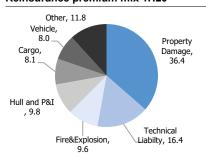
Note: Net profit, EPS, ROE and ROA are based on figures attributed to controlling interest, trailing 12M20

Stock Data

Company name	PVI Reinsurance Joint- stock Corporation
Ticker	PRE
Scheduled listing day	24/12/2020
Exchange listed	HNX
Reference price (VND)	20,000
Sector	Insurance
Sub-sector	Reinsurance
Paid-in capital (VND bn)	11,750
Listed shares	72,800,000
Outstanding shares	72,800,000
Major shareholders (%)	
PVI Holdings	73.1
Causas Filansa	

Source: Fiinpro

Reinsurance premium mix 1H20



Source: Company data

Yen Tran yen.tt@kisvn.vn

Tri Duong tri.dd@kisvn.vn

Potential field for Vietnam reinsurance market

Currently, there are only 2 Vietnam-based reinsurers in reinsurance market. To be more specific, VNR is leading market share with 10%, followed by PVI Re with 7%. Thus, the remain of reinsurance market is acquired by other foreign reinsurers, approximately 80%. With the advantage from local knowledge and close relationship with enterprise in Vietnam, backed by customized reinsurance program, PVI Re is aiming for occupying higher market share in the future. However, the company put the objective of growing market share along with effective business performance, PVI Re will have to invest more in risk assessment procedure in order to achieve their dual goal.

According to representatives from PVI Re, company's customers include 20 largest insurance companies in Vietnam industry and they also have partnership with insurance brokers, as well as international reinsurance companies in the globe. It should be noted that PVI Re receives increasing support from HDI Global SE (International famous insurance companies holds 42.91% shares of PVI Holdings). HDI Global SE considers PVI Re in their international expansion plan.

Business strategy for upcoming period

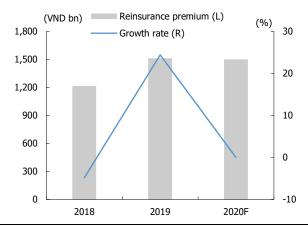
Besides IPO plan in Dec 2020, PVI Re is in preparation for a capital increase in 2021. The current company capital is VND 728bn and is expected to rise to VND 1,044bn after the capital increase. Insurance law regulates the maximum liabilities with respect to each risk or per individual loss does not exceed 10% of equity, so if PVI Re successfully expands its capital, the ability towards insurance case with high insured value will be more competitive.

In fact, foreign reinsurance companies are superior in financial resource, professional procedure in both risk assessment and claim management. Additionally, long experience in this specialized industry is also a factor that make foreign reinsurers dominate Vietnam's reinsurance market with ~80% market share. To compete with such advantage from foreign competitors, PVI Re is confident with their local knowledge during 10 operating years. By closely communicating with local enterprises, they can have deeper insights and make appropriate adjustment to fit with each customer's need. They not only provide customer with a reinsurance program, but they also bring added value through consulting activities and flexible program.

Reference price is VND20,000/share in first day

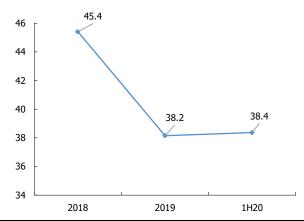
PVI Re will be listed on HNX exchange as ticker PRE from 24 Dec 2020 with reference price for opening date at VND20,000/share. Compared with VNR, PVI Re's PB ratio is doubled at 1.7x. This valuation comes from its positive performance in recent years and their business strategy for following period 2021-2024. In 2019, PVI Re recorded revenue growth rate at 23% and NP growth rate at 12% while these number of VNR was 17% and 5%, respectively.

Figure 1. Reinsurance premium



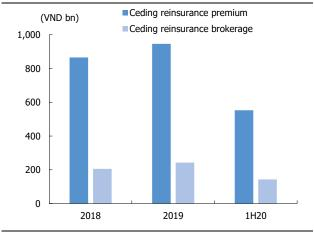
Note: 2020F, PVI Re forecasted based on business result as of 9M20 Source: Company data, KIS $\,$

Figure 3. Reimbursement ratio



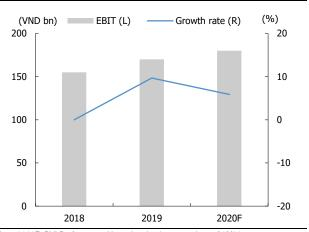
Source: Company data, KIS

Figure 5. Ceding reinsurance premium



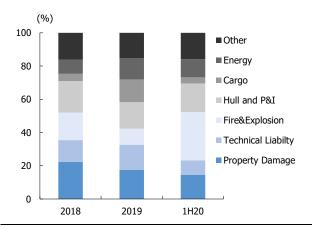
Source: Company data, KIS

Figure 2. EBIT



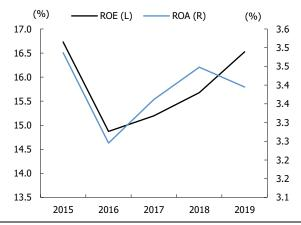
Note: 2020F, PVI Re forecasted based on business result as of 9M20 Source: Company data, KIS

Figure 4. Reimbursement mix



Source: Company data, KIS

Figure 6. ROA & ROE



Source: Company data, KIS

■ Guide to KIS Vietnam Securities Corp. stock ratings based on 12-month forward performance

- BUY: Expected total return will be 15% or more
- Hold: Expected total return will be between -5% and 15%
- . Sell: Expected total return will be -5% or less
- KIS Vietnam Securities Corp. does not offer target prices for stocks with Hold or Sell ratings.

■ Guide to KIS Vietnam Securities Corp. sector ratings for the next 12 months

- . Overweight: Recommend increasing the sector's weighting in the portfolio compared to its respective weighting in the VNIndex based on market capitalization.
- Neutral: Recommend maintaining the sector's weighting in the portfolio in line with its respective weighting in the VNIndex based on market capitalization.
- . Underweight: Recommend reducing the sector's weighting in the portfolio compared to its respective weighting in the VNIndex based on market capitalization.

Analyst Certification

I/We, as the research analyst/analysts who prepared this report, do hereby certify that the views expressed in this research report accurately reflect my/our personal views about the subject securities and issuers discussed in this report. I/We do hereby also certify that no part of my/our compensation was, is, or will be directly or indirectly related to the specific recommendations or views contained in this research report.

Important compliance notice

As of the end of the month immediately preceding the date of publication of the research report or the public appearance (or the end of the second most recent month if the publication date is less than 10 calendar days after the end of the most recent month), KIS Vietnam Securities Corp. or its affiliates does not own 1% or more of any class of common equity securities of the companies mentioned in this report.

There is no actual, material conflict of interest of the research analyst or KIS Vietnam Securities Corp. or its affiliates known at the time of publication of the research report or at the time of the public appearance.

KIS Vietnam Securities Corp. or its affiliates has not managed or co-managed a public offering of securities for the companies mentioned in this report in the past

KIS Vietnam Securities Corp. or its affiliates has not received compensation for investment banking services from the companies mentioned in this report in the past 12 months; KIS Vietnam Securities Corp. or its affiliates does not expect to receive or intend to seek compensation for investment banking services from the companies mentioned in this report in the next 3 months.

KIS Vietnam Securities Corp. or its affiliates was not making a market in securities of the companies mentioned in this report at the time that the research report was published.

KIS Vietnam Securities Corp. does not own over 1% of shares of the companies mentioned in this report as of 24 Dec 2020.

KIS Vietnam Securities Corp. has not provided this report to various third parties.

Neither the analyst/analysts who prepared this report nor their associates own any shares of the company/companies mentioned in this report as of 24 Dec 2020.

Prepared by: Yen Tran

Global Disclaimer

■General

This research report and marketing materials for Vietnamese securities are originally prepared and issued by the Research Center of KIS Vietnam Securities Corp., an organization licensed with the State Securities Commission of Vietnam. The analyst(s) who participated in preparing and issuing this research report and marketing materials is/are licensed and regulated by the State Securities Commission of Vietnam in Vietnam only. This report and marketing materials are copyrighted and may not be copied, redistributed, forwarded or altered in any way without the consent of KIS Vietnam Securities Corp..

This research report and marketing materials are for information purposes only. They are not and should not be construed as an offer or solicitation of an offer to purchase or sell any securities or other financial instruments or to participate in any trading strategy. This research report and marketing materials do not provide individually tailored investment advice. This research report and marketing materials do not take into account individual investor circumstances, objectives or needs, and are not intended as recommendations of particular securities, financial instruments or strategies to any particular investor. The securities and other financial instruments discussed in this research report and marketing materials may not be suitable for all investors. The recipient of this research report and marketing materials must make their own independent decisions regarding any securities or financial instruments mentioned herein and investors should seek the advice of a financial adviser. KIS Vietnam Securities Corp. does not undertake that investors will obtain any profits, nor will it share with investors any investment profits. KIS Vietnam Securities Corp., its affiliates, or their affiliates and directors, officers, employees or agents of each of them disclaim any and all responsibility or liability whatsoever for any loss (director consequential) or damage arising out of the use of all or any part of this report or its contents or otherwise arising in connection therewith. Information and opinions contained herein are subject to change without notice and may differ or be contrary to opinions expressed by other business areas or KIS Vietnam Securities Corp. The final investment decision is based on the client's judgment, and this research report and marketing materials cannot be used as evidence in any legal dispute related to investment decisions

■ Country-specific disclaimer

United States: This report is distributed in the U.S. by Korea Investment & Securities America, Inc., a member of FINRA/SIPC, and is only intended for major U.S. institutional investors as defined in Rule 15a-6(a)(2) under the U.S. Securities Exchange Act of 1934. All U.S. persons that receive this document by their acceptance thereof represent and warrant that they are a major U.S. institutional investor and have not received this report under any express or implied understanding that they will direct commission income to Korea Investment & Securities, Co., Ltd. or its affiliates. Pursuant to Rule 15a-6(a)(3), any U.S. recipient of this document wishing to effect a transaction in any securities discussed herein should contact and place orders with Korea Investment & Securities America, Inc., which accepts responsibility for the contents of this report in the U.S. The securities described in this report may not have been registered under the U.S. Securities Act of 1933, as amended, and, in such case, may not be offered or sold in the U.S. or to U.S. person absent registration or an applicable exemption from the registration requirement.

United Kingdom: This report is not an invitation nor is it intended to be an inducement to engage in investment activity for the purpose of section 21 of the Financial Services and Markets Act 2000 of the United Kingdom ("FSMA"). To the extent that this report does constitute such an invitation or inducement, it is directed only at (i) persons who are investment professionals within the meaning of Article 19(5) of the Financial Services and Markets Act 2000 (Financial Promotion) Order 2005 (as amended) of the United Kingdom (the "Financial Promotion Order"); (ii) persons who fall within Articles 49(2)(a) to (d) ("high net worth companies, unincorporated associations etc.") of the Financial Promotion Order; and (iii) any other persons to whom this report can, for the purposes of section 21 of FSMA, otherwise lawfully be made (all such persons together being referred to as "relevant persons"). Any investment or investment activity to which this report relates is available only to relevant persons and will be engaged in only with relevant persons. Persons who are not relevant persons must not act or rely on this report.

Hong Kong: This research report and marketing materials may be distributed in Hong Kong to institutional clients by Korea Investment & Securities Asia Limited (KISA), a Hong Kong representative subsidiary of Korea Investment & Securities Co., Ltd., and may not otherwise be distributed to any other party. KISA provides equity sales service to institutional clients in Hong Kong for Korean securities under its sole discretion, and is thus solely responsible for provision of the aforementioned equity selling activities in Hong Kong. All requests by and correspondence with Hong Kong investors involving securities discussed in this report and marketing materials must be effected through KISA, which is registered with The Securities & Futures Commission (SFC) of Hong Kong. Korea Investment & Securities Co., Ltd. is not a registered financial institution under Hong Kong's SFC.

Singapore: This report is provided pursuant to the financial advisory licensing exemption under Regulation 27(1)(e) of the Financial Advisers Regulation of Singapore and accordingly may only be provided to persons in Singapore who are "institutional investors" as defined in Section 4A of the Securities and Futures Act, Chapter 289 of Singapore. This report is intended only for the person to whom Korea Investment & Securities Co., Ltd. has provided this report and such person may not send, forward or transmit in any way this report or any copy of this report to any other person. Please contact Korea Investment & Securities Singapore Pte Ltd in respect of any matters arising from, or in connection with, the analysis or report (Contact Number: 65 6501 5600).

Copyright © 2020 KIS Vietnam Securities Corp.. All rights reserved. No part of this report may be reproduced or distributed in any manner without permission of KIS Vietnam Securities Corp..